PRODUCTIVITY OF MULTI-TREE CUTTING IN THINNINGS /.../

Productivity of Multi-Tree Cutting in Thinnings and Clear Cuttings of Young Downy Birch (Betula pubescens) Dominated Stands in the Integrated Harvesting of Pulpwood and Energy Wood

JUHA LAITILA*, PENTTI NIEMISTÖ AND KARI VÄÄTÄINEN

Natural Resources Institute Finland Yliopistokatu 6, FI-80101 Joensuu, Finland *juha.laitila@luke.fi

Laitila*, J., Niemistö, P and Väätäinen, K. 2016. Productivity of Multi-Tree Cutting in Thinnings and Clear Cuttings of Young Downy Birch (*Betula pubescens*) Dominated Stands in the Integrated Harvesting of Pulpwood and Energy Wood. *Baltic Forestry* 22(1): 116-131.

Abstract

The purpose of this study was to determine the productivity of multi-tree cutting of pulpwood and energy wood in thinnings and clear cuttings of young downy birch (*Betula pubescens*) dominated stands, along with the time consumption of cutting work phases performed with a medium-sized harvester. On the basis of the time study data collected, tree-specific time consumption and productivity models were prepared for the multi-tree cutting of pulpwood and energy wood in both thinnings and clear cuttings. In the multi-tree cutting time consumption model, productivity was explained in terms of tree volume (dm³) and harvesting intensity (number of trees removed per hectare). Productivity was expressed in solid cubic metres per effective hour (m³/E₀h). Harvested assortments in the integrated harvesting included pulpwood with lengths of 3–5 m and energy wood, which consisted of undelimbed tops of pulpwood stems and undersized trees.

As expected, clear cutting enhanced harvesting productivity in comparison with thinning, but multi-tree cutting had only a minor effect on productivity in the case of both harvesting methods due to the low share of multi-tree cutting. In the time study sample plots, the values recorded for multi-tree cutting productivity per effective hour varied between $5.6-17.4 \text{ m}^3/\text{E}_0$ h in clear cuttings and $4.8-10.9 \text{ m}^3/\text{E}_0$ h in thinnings, respectively. On average, the harvester head processed 1.2 trees per grapple cycle in clear cutting and 1.1 trees per grapple cycle in thinnings.

The study highlighted the need to improve the suitability of current harvesting equipment for the harvesting and multi-tree harvesting of birch and other trees with bent and crooked stems. This is because harvesting conditions that are more favourable to clear cutting than thinning are the main factors behind the observed leap in productivity: 1) The tree-specific moving time shortened when more trees could be harvested at the same spot than during thinning; 2) The removal of trees was systematic in clear cutting whereas it was selective in thinning; 3) In clear cutting, the remaining tree stand did not hamper the delimbing, cutting or piling of trees.

Key words: Multi-tree cutting, integrated harvesting, peatlands, downy birch, first thinning, clear cutting, pulpwood, coppice forests

Introduction

Downy birch resources and cultivation options in Finland

Downy birch (*Betula pubescens*) is the most common broad-leaved tree species in Finland. According to the results of the Finnish National Forest Inventory, the growing stock volume of downy birch in Finnish forests is 250 million solid cubic metres (m³), which accounts for 12 % of the total growing stock (Niemistö and Korhonen 2008). The growing stock volume of forests dominated by downy birch, where downy birch accounts for more than 50 % of the volume, is 82 million m³ and 1.15 million hectares (Niemistö and Korhonen 2008). Downy birch growing on peatlands and wet mineral soils produces rather low quality timber that is often inappropriate for veneer or sawing purposes, but it is important raw material for the pulp and paper industries and as a fuel. For example, in 2012, Finnish pulp and paper industries consumed 11.7 million m³ of hardwood (mainly birch), of which 4.1 million m³ was imported (Anon. 2013).

In traditional pulpwood production, tending to a density of 2,500 seedlings per hectare has been recommended for pure and clearly birch-dominant downy birch stands and commercial first thinning to a density of 1,100 trees per hectare (Niemistö 1991). In pulpwood produc-

PRODUCTIVITY OF MULTI-TREE CUTTING IN THINNINGS /.../

tion, the rotation period of a downy birch-dominated stand is approximately 50 years. The thinning reaction of downy birch promoting diameter growth has been found to be weaker than that of other tree species, especially in peatlands (Niemistö 2013). Downy birch also tolerates shading better than silver birch (*Betula pendula*) (Atkinson 1984, Ferm 1990). The maximum number of trees per hectare that can be grown to the size of pulpwood in downy birch-dominated stands is 2,500-3,000, and even in the very dense downy birch stands, the significant natural drain of pulpwood-sized trees will appear only after the age of 40 years (Niemistö 1991, Niemistö 2013).

The increase in the value of and demand for energy wood has brought about a new and attractive option in the silvicultural management of downy birch stands: a dense downy birch stand is grown without any tending of seedling stands and commercial thinnings for regeneration felling. Final felling with the integrated harvesting method is carried out at the age of approximately 40 years to exclusively produce energy wood or both pulpwood and energy wood (Niemistö 2013). As a comparison, a very light thinning of a young downy birch stand can sometimes lead to a slightly higher yield of stem wood and crown biomass than that of an unthinned downy birch stand. However, low income from thinning removal hardly compensates for the costs of thinning operations. An intensive thinning, on the other hand, reduces the future growth of a downy birch-dominated stand too much. In an unthinned dense downy birch-dominated stand, small trees die before regeneration felling, so the average stem size in the regeneration felling is not significantly smaller and the harvesting costs are thus no higher than in lightly thinned downy birch-dominated stands (Niemistö 2013).

The objectives and implementation of the study

In Finland, timber procurement is based on the cutto-length (CTL) method and thus conventional CTL forest machinery is used to harvest industrial roundwood and energy wood from tree stands (e.g. Laitila 2012, Ehlert and Pecenka 2013, Petty and Kärhä 2014). Despite the high incidence of downy birch, there is very little published research about the mechanised cutting of downy birch (Lilleberg 1994, Di Fulvio et al. 2011, Niemistö et al. 2012, Fernandez-Lacruz et al. 2013). In earlier harvesting studies, the main focus has primarily been on timber harvesting from pure or clearly conifer-dominant stands (e.g. Sirén and Tanttu 2001, Wester and Eliasson 2003, Kärhä et al. 2004, Kärhä 2006a, Nurminen et al. 2006, Spinelli and Magagnotti 2013, Eriksson and Lindroos 2014). In terms of deciduous trees, CTL logging studies have mainly focused on poplar and eucalyptus or whole-tree harvesting from coppice forests or short rotation fields (Hartsough and Cooper 1999, Spinelli et al. 2002, Puttock et al. 2005, Spinelli et al. 2009, Danilovic

et al. 2011, Picchio et al. 2012, Suchomel et al. 2011, Di Fulvio et al. 2012, Suchomel et al. 2012). Correspondingly, pure Scots pine or conifer-dominant mixture forests have been used in the study of integrated harvesting of pulpwood and energy wood (Jylhä and Laitila 2007, Spinelli and Maganotti 2010, Nuutinen et al. 2011, Kärhä 2011, Lehtimäki and Nurmi 2011, Laitila and Väätäinen 2013a, Laitila and Väätäinen 2013b, Sirén et al. 2013b, Di Fulvio and Bergstöm 2013). Time consumption functions for multi-tree cutting in thinnings and clear cuttings of young downy birch-dominated stands in the integrated harvesting of pulpwood and energy wood have not been previously determined in Finland or in any other country.

In order to update the above-mentioned silvicultural and economic analyses of downy birch-dominated forests (Niemistö 2013), Natural Resources Institute Finland studied the integrated harvesting of pulpwood and energy wood. Cutting was based on a two-pile cutting method, where pulpwood and energy wood fractions are stacked into two separate piles both in cutting young thinning and clear cutting stands. The purpose of the study was to determine the productivity and time consumption functions of multi-tree cutting of pulpwood and energy wood in thinnings and clear cuttings of downy birch-dominated stands, along with the time consumption of cutting work phases performed with a medium-sized harvester. In the time studies, the industrial wood fraction was harvested as delimbed and the energy wood fraction as non-delimbed. According to the time consumption models, productivity was explained in terms of tree volume (dm³) and harvesting intensity (number of trees removed per hectare). Productivity was expressed in solid cubic metres per effective hour (m^3/E_0h) .

Material and Methods

The machinery studied

The study utilised a 6-wheel Komatsu 901.4 harvester with an attached Komatsu 350.1 harvester head capable of multi-tree handling and a CRH 15 crane with a maximum reach of 10 m (Komatsu Forest AB). Multitree handling in the Komatsu 350.1 harvester head was based on a software utilising the MaxiXplorer control and information system that enables the synchronising of the feed roller and delimbing knife functions to operate as an accumulating device (Komatsu Forest AB). The harvester was a 2011 model and according to the manufacturer's information, the weight of the Komatsu 901.4 was 15100 kg and the engine power of the 6-cylinder SisuDiesel 66 CTA-2V was 150 kW. The lifting torque of the crane was 156.5 kNm (gross) and the weight of the Komatsu 350.1 harvester head was 960 kg. The height of the harvester head in cutting position was 1440 mm and the maximum feed roller opening was 520 mm (Figure 1). The number

PRODUCTIVITY OF MULTI-TREE CUTTING IN THINNINGS /.../

J. LAITILA ET AL.

Figure 1. The Komatsu 350.1 harvester head used in the integrated harvesting of downy birch pulpwood and energy wood. The operation of a harvester head in multi-tree harvesting was based on the synchronising of feed roller and delimbing knife functions



of feed rollers was three, the maximum feeding speed was 5 m/s and cutting was performed with a chainsaw (Komatsu Forest AB).

The time study

The time study data on the integrated harvesting of pulpwood and energy wood was collected from four different stands in Vaala (64°25'N, 26°42'E) in winter and summer conditions from March to December 2013. There were two stands for clear cuttings and two stands for thinnings. All the stands were located on drained peatlands in close geographic proximity - within 10 km Euclidean distance - and all of the time study plots were free of undergrowth. According to the forest management plans, the average height of the trees before cutting at the stands were in the range of 7–17 m and the diameters at a height of 1.3 m were in the range of 5-20 cm. The average initial density was 1948 trees per hectare (SD 523) in the clear cutting time study plots, and 2368 trees per hectare (SD 415) in the thinning time study plots (Tables 1 and 2). The probability of the t-statistics for equal initial densities was 0.0012, indicating unequal stand characters. The 30 to 50-year-old first thinning stands were almost pure downy birch (Betula pubescens). The boundaries of the visibly numbered time study plots were marked with ribbons and poles at the stand. The total number of time study plots was 40 in clear cuttings and 25 in thinnings (Tables 1 and 2). The time study plots were 25 m long and the widths equalled the harvester's work path (Laitila 2013a, Laitila 2013b). The area of the time study plots (m²) was calculated on the basis of an average strip road spacing of 16.6 m in clear cuttings and 23.8 m (6 plots) or 20.2 m (19 plots) in thinnings (cf. Chapter: The average spacing and width of strip roads).

During harvesting, terrain conditions on the time study sites were estimated in line with the Finnish classification system (Anon. 1990). The factors assessed were load-bearing capacity, roughness of terrain surface and steepness of the terrain. On the basis of the measurements, the study sites were classified as terrain class 1 (easy conditions). Strip roads were not marked in advance, but they were planned by the harvester-operator during the cutting work. Cuttings were carried out during the daytime (06:00-17:00) and the ground had snow cover of between 5 and 50 cm during the winter experiments. The temperature was -24 to 0 °C during winter experiments and +5 to 15 °C in summer conditions. In thinnings the harvester-operator chose the trees to be removed using the "thinning from below" method, in accordance with silvicul-tural recommendations (Niemistö 1991, Anon. 1994). All study plots were cut by the same harvester and operator. The harvester-operator was skilful and he had 20 years of work experience in driving wheeled harvesters and six years of work experience in multi-tree cutting using the two-pile method in thinnings and clear cuttings.

In the time studies, the pulpwood fraction was harvested as delimbed and the tops as non-delimbed. Cutting was carried out by application of the multi-tree cutting and the timber fractions were stacked into two separate piles along the strip road (Figure 2). In thinning, the trees were felled mostly perpendicular to the strip road and piles were placed on both sides of the strip road at an angle of approximately 90 degrees (Figure 2). In clear cutting, trees were felled forwards along the strip road, and the piles were placed at the sides of the harvester almost along the harvester moving line (Figure 2).

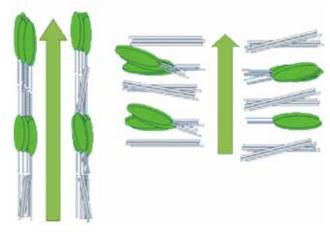


Figure 2. Piling of pulpwood and energy wood fractions in downy birch-dominated clear cuttings (left) and thinnings (right)

PRODUCTIVITY OF MULTI-TREE CUTTING IN THINNINGS /.../

J. LAITILA ET AL.

In the experiment, the pulpwood was harvested to the target top diameter of 5-7 cm (over bark) and a bolt length of 3-5 m. In addition, trees that were less than 7 cm but more than 4 cm thick at a height of 1.3 m were considered to be energy wood. The operator visually estimated the diameter of the trees at that height. The target length of the energy wood, harvested as a whole tree, was 5-7 m. The non-delimbed tops of pulpwood stems were stacked with the energy wood into the same pile along the strip road (Figure 2). The energy wood fraction consisted mainly of the non-delimbed tops of pulpwood stems.

The time study was carried out manually with a Rufco-900 field computer (Nuutinen et al. 2008). The working time was recorded through the application of a continuous timing method wherein a clock ran continuously and the times for different phases were separated from each other under distinct numeric codes (e.g. Harstela 1991, Magagnotti et al. 2013). When the entire work process was recorded, the cutting functions had the highest priority, followed by the moving and the arrangement elements. Auxiliary time use (e.g. planning of work and preparations) was included in the work phases in which it was observed. Effective working time was divided into the following work phases:

• Moving forwards: begins when the harvester starts to move forwards and ends when it stops moving to perform another activity. Moving can be divided into driving forwards from one work location to another and moving at the work location.

• Positioning to cut: begins when the boom starts to swing towards the first tree and ends when the harvester head is resting on the tree before the felling cut begins.

• Felling or accumulating the felling: begins when the felling cut starts, and ends when the accumulated tree bunch or tree starts moving to the processing point (the number of trees in each grapple bunch is observed and recorded).

• Transferring the bunch of trees to the processing point. The accumulated bunch of trees is moved next to the strip road for delimbing and cross-cutting. This work phase ends when the feeding and delimbing of the tree(s) starts.

• Delimbing and cross-cutting: begins when the feeding rolls start to roll the tree(s) and ends when the last cross-cutting is done and the remaining tree top(s) is/are moved to the pile from the harvester head.

• Arranging stems, tops and whole trees into piles: arrangement of timber fractions into piles, with similar timber assortments kept together in the pile (separately outside the processing phase).

• Moving backwards: Begins when the harvester starts to move backwards and ends when it stops moving to perform another activity. Moving can be divided into driving backwards at the work location and speeding up the boom movements by moving the base machine backwards at the work location as necessary. • Delays: time that is not related to effective work (repairs and maintenance, phone calls, etc.).

The data analysis was conducted for effective working time only (E_0h), in order to avoid the confounding effect of delay time, which is typically erratic (e.g. Spinelli and Visser 2008). The studies were also too short to record representative delay times.

Measurement of the timber volumes harvested

The time study's plot-wise mass and volume of harvested timber fractions (for both pulpwood and energy wood) were measured during forwarding using a crane scale. Forwarding was completed immediately after cutting trials with a Ponsse Wisent forwarder equipped with a Ponsse LoadOptimizer crane scale, with an accuracy of 2 kg. The forwarder's crane model was the PonsseK70+. Pulpwood and energy wood were forwarded as separate timber assortments. The harvested pulpwood and energy wood was weighed first during loading at the time study plot and a second time at the roadside landing when unloading the full load. The weighting value at the roadside landing was used as a correction factor for the plot-wise weighting values. The purpose of the weighing at the roadside landing was to improve on the accuracy of the first plot-wise value because unloading conditions at the roadside landing are more constant compared to loading in the forest. The values for green tonnes of pulpwood and energy wood were converted to solid cubic metres (m³), vielding green density values of birch and pine pulpwood and birch-dominant whole trees (Anon. 2010, Lindblad et al. 2010). There are seasonal variations in green density values of harvested timber and in March, 935kg/m³ were used for birch pulpwood, 923 kg/m³ for pine pulpwood and 900 kg/m³ for birch-dominant whole trees (Anon. 2010, Lindblad et al. 2010). In September, the equivalent values were 866 kg/m³, 912 kg/m³, 900 kg/m³ and in December 946 kg/m³, 959 kg/m³, and 1000 kg/m³ respectively (Anon. 2010, Lindblad et al. 2010).

In clear cuttings, the total number of trees harvested during the time study was 3234 and of the total volume, 98.3 m³ were considered to be birch pulpwood, 9.2 m³ pine pulpwood and 76.4 m³ non-delimbed energy wood. In thinnings, the total number of harvested trees was 1870 and of the total volume 58.7 m³ were birch pulpwood, 11.5 m³ pine pulpwood and 27.1 m³ non-delimbed energy wood, respectively. The average forwarder payloads of pulpwood and energy wood were 9.3 m³ and 4.7 m³ (full), and the payloads were noted to be equal both in thinnings and clear cuttings.

The average volume (dm³) of trees harvested on a time study plot was calculated by dividing the cutting removal (m³) by the number of trees harvested. On the clear cutting time study plots (Table 1), the average volume of the harvested trees varied in the range of $16-96 \text{ dm}^3$

PRODUCTIVITY OF MULTI-TREE CUTTING IN THINNINGS /.../

J. LAITILA ET AL.

(mean 58 dm³), the harvesting intensity was 1,253–4,072 harvested trees per hectare (mean 1948 trees/ha), and cutting removal was 49–211 m³/ha (mean 111 m³/ha). On the thinning time study plots (Table 2), the average volume

of the harvested trees varied in the range of $28-69 \text{ dm}^3$ (mean 50 dm³), the harvesting intensity was 475-2,101 harvested trees per hectare (mean 1,408/ha), and cutting removal was $23-109 \text{ m}^3$ /ha (mean 63 m³/ha).

Table 1. Basic stand data for time study plots 1-40 in clear cuttings

Plot number on clear cuttings	Removal, trees per hectare	Cutting removal, m³/ha	The share of assortments from the cutting removal: birch, pine & energy wood	Average volume of harvested trees, dm ²
1	1879	146	48%; 9% & 43%	78
2	1711	111	45%; 7% & 48%	65
3	1421	91	43%; 13% & 44%	64
4	2096	104	21%; 22% & 56%	50
5	1976	89	15%; 8% & 77%	45
6	2289	81	20%; 10% & 70%	35
7	1542	76	27%; 10% & 62%	49
8	1759	59	20%; 15% & 65%	34
9	1711	100	12%; 27% & 60%	58
10	1590	85	39%; 9% & 53%	53
11	1253	61	23%; 17% & 60%	49
12	1470	92	21%; 27% & 52%	62
13	1711	78	33%; 3% & 64%	45
14	1783	107	29%; 7% & 65%	60
15	1421	77	53%; 0% & 47%	54
16	1807	117	39%; 11% & 49%	65
17	1518	114	53%; 3% & 43%	75
18	1735	101	54%; 0% & 46%	58
19	1927	118	62%; 1% & 37%	61
20	1446	77	63%; 7% & 30%	53
21	2217	72	51%; 0% & 49%	33
22	2409	75	58%; 0% & 42%	31
23	2602	77	56%; 0% & 44%	30
24	3228	105	39%; 6% & 55%	33
25	1686	49	40%; 4% & 55%	29
26	1807	58	37%; 0% & 63%	32
27	1759	66	39%; 13% & 47%	37
28	4072	66	0%; 0% & 100%	16
29	2048	164	75%; 1% & 25%	80
30	2168	181	75%; 0% & 25%	84
31	2000	176	70%; 0% & 30%	88
32	2241	147	71%; 0% & 29%	66
33	2192	211	73%; 1% & 27%	96
34	1662	153	77%; 0% & 23%	92
35	1952	172	72%; 3% & 25%	88
36	1494	91	78%; 0% & 22%	61
37	2385	178	66%; 0% & 34%	74
38	1446	119	63%; 0% & 37%	82
39	2000	190	79%; 2% & 19%	95
40	2506	196	73%; 0% & 27%	78
Mean	1948 trees/ha (SD 523)	111 m³/ha (SD 43)	48%; 6% & 46% (SD 20;8;16)	58 dm³ (SD 21)

PRODUCTIVITY OF MULTI-TREE CUTTING IN THINNINGS /.../


Table 2.	Basic sta	and data	for time	study plots	1-25 in thinning	S

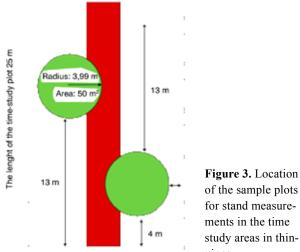
Plot number on thinnings	Mean diameter of remaining trees, cm	Mean height of remaining trees, m	Basal area of remaining trees, m ²	Number of remaining trees per hectare	Cutting removal, trees per hectare	Cutting removal, m³/ha	The share of assortments from the cutting removal: birch, pine & energy wood, %	Average volume of harvested trees, dm ³
1	17	14.3	14	1000	2101	109	37%; 19% & 39%	52
2	13	13.2	10	800	1126	33	36%; 11% & 48%	29
3	14	11	15	1000	2050	82	32%; 11% & 51%	40
4	15	12.9	13	800	1815	86	44%; 7% & 44%	47
5	19	16.2	13	800	1529	94	35%; 31% & 31%	62
6	14	14	14	1000	1681	76	34%: 19% & 42%	45
7	16	13.4	14	1000	1822	73	55%; 18% & 28	47
8	13	16	13	1000	1782	102	62%; 11% & 27%	68
9	12	14.9	10	800	1644	82	79%; 0% & 21%	59
10	10	11.6	10	1000	1307	67	72% ;4% & 24%	61
11	14	13.9	13	1000	1584	73	75%; 4% & 20%	54
12	15	14.9	11	800	1307	77	70%; 5% & 25%	69
13	11	13.4	14	1000	1782	75	81%; 0% & 19%	50
14	11	12.8	13	800	1267	73	54%: 27% & 19%	68
15	20	15.9	13	800	1960	109	45%; 36% & 19%	65
16	14	14.2	14	1000	931	46	74%; 4% & 22%	59
17	11	12	13	1000	1267	52	73%; 3% & 24%	48
18	11	11	15	1000	1109	37	52%; 8% & 40%	39
19	10	11.6	9	1000	1525	45	72%; 0% & 28%	35
20	9	11.5	10	1200	1564	42	70%; 0% & 30%	32
21	10	11.4	7	1000	970	23	67%: 0% & 33%	28
22	9	11.6	7	1000	851	26	77%: 0% & 23%	35
23	12	11.5	13	1200	475	24	47%; 39% & 14%	60
24	10	12.9	9	1000	931	31	82%; 0% & 18%	39
25	10	12.9	9	1000	812	35	80%: 0% & 20%	50
Mean	12.8 cm (SD 3.0)	13.2 m (SD 1.6)	11.8 m² (SD 2.4)	960 trees/ha (SD 115)	1408 trees/ha (SD 430)	63m³/ha (SD 27)	60%; 10% & 30% (SD 17;12;10)	50 dm³ (SD 13)

Inventory of the harvesting quality

Tree data was collected after timber harvesting from two circular 50 m² sample plots, situated as presented in Figure 3 on the time study plots. From the sample plots, the number of remaining trees, mean height (m), mean diameter at 1.3 m height (cm) and basal area (m²) were recorded (Table 2).

In addition to basic tree data, both the width and the spacing of strip roads were measured at 40-metre intervals along the strip road. Their width was measured using the SLU method, in which the distances to the nearest trees were measured at right angles from the middle of the strip road, at intervals of 10 m on each side (Björheden and Fröding 1986). The measurement point on the trees was the cutting level, and the width of the strip road was the sum of the two distances (Björheden and Fröding 1986). These measurements were accurate to within 1 cm. The





nings

ISSN 2029-9230

J. LAITILA ET AL.

PRODUCTIVITY OF MULTI-TREE CUTTING IN THINNINGS /.../

distance between two parallel strip roads was measured at right angles from the middle of the left-hand strip road to the middle of the right-hand strip road. The accuracy of these measurements was 10 cm.

Data analysis

The recorded plot-wise time study data and the measured harvested timber volumes were combined as a data matrix. The time consumption of the main work elements in the multi-tree cutting was formulated through the application of regression analysis in which the harvesting conditions (volume of harvested trees and number of trees harvested per hectare) were independent variables. Several transformations and curve types were tested, so that we could achieve symmetrical residuals for the regression models and ensure the statistical significance of the coefficients. The regression analysis was carried out using the SPSS statistics package, and characteristics of regression models are detailed in Table 3. The unit for calculation of effective time consumption was seconds per tree, and multi-tree cutting productivity was expressed in solid cubic metres per effective hour (m^3/E_0h) . In the regression modelling, the work phases of multi-tree cutting were combined into three main work elements: moving, accumulating felling, and processing (Table 3). In moving, the time spent moving, also in reverse, was included. In accumulation, the work phases of positioning to cut, accumulating felling, and transferring the bunch of trees to the processing point were included. Delimbing and crosscutting, and the arrangement of stems and tops into piles were included in the main work element of processing.

Results

Distribution of work phases and the cutting productivity in the time study

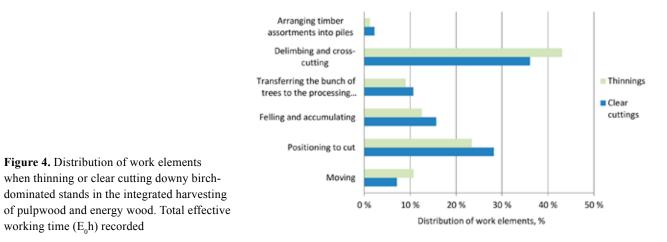
In the time study of thinning and clear cutting, delimbing and cross-cutting represented 36–43 % of the total effective working time in multi-tree cutting of downy birch-dominated stands, and the share of felling or accumulating fellings was 13-16 % (Figure 4). The proportion of the positioning-to-cut phase was 23-28 %. Moving or driving in reverse between work locations represented 7-11 % of the effective working time (Figure 4). Transferring the bunch of trees to the processing point took 9-11% of the effective working time, and arranging timber assortments into piles took 1-2 % (Figure 4).

Cutting productivity per effective hour (m^3/E_0h) increased as the volume of the harvested trees rose (Figure 5). On the time study sample plots, the lowest and highest values recorded for multi-tree cutting productivity per effective hour were 5.6 m^3/E_0h and 17.4 m^3/E_0h in clear cuttings and 4.8 or 10.9 m³/E₀h in thinnings, respectively (Figure 5). As for trees, the highest and lowest values recorded for cutting productivity per effective hour were 345 and 153 trees/E₀h (mean 203 trees/E₀h) in clear cuttings and 126-198 trees/E₀h (mean 153 trees/E₀h) in thinnings, respectively. Because the tree volume had an impact on the number of trees that fitted into the harvester head, the number of grapple loads processed by means of the multi-tree method (i.e. at least two trees in the grapple at a time) decreased as the trees' volume increased (Figure 6). On average, the harvester head processed 1.2 trees per grapple cycle, while grapple loads processed by means of the multi-tree method accounted for 16 % of all time study data in clear cutting and 1.1 trees in thinnings per grapple cycle and for 14 % of all time study data.

The time consumption models for the main work elements

Regression models were formulated for the time elements of moving, processing and accumulating felling and for the number of trees in the grapple during accumulating felling (Table 3).

Moving time (T_{moving}) was dependent on the number of trees harvested (Figure 7). The moving time per tree harvested decreased as the number of trees harvested per hectare increased; in such cases, it was possible to cut



2016, Vol. 22, No. 1 (42)

T_{Processing C}

3.328

10.352

0.002

<0.001

123

0.540

0.009

	-						- F - F · · · · · · ·		
20	40 60	80	100		120	thinnings an	d clear cutti	ngs of down	y birch-
rage volume of ha	rvested trees in th	e downy birc	h-dominated	i stands,	dm ³	dominated s	tands		
cal characteris	tics of regress	ion model	5						
Depende	nt r ²	F-te	est	N	Term	Constant/	Coefficient	t-te	st
		F-value	р			Estimate	Std. error	t-value	p
T _{Moving T}	0.141	3.626	0.070	25	Constant	6.873	2.282	3.012	0.006
wornig r					$ln(x_{1\tau})$	-0.605	0.317	-1.904	0.070
T _{Moving C}	0.544	44.060	<0.001	40	Constant	-0.023	0.198	-0.119	0.906
moving o					1/x _{1C}	2375.117	357.826	6.638	<0.001
N _{Number of trees in}	n the 0.049	1.088	0.309	25	Constant	1.064	0.080	13.236	<0.002
grapple T					1/x ₂₇	3.960	3.797	1.043	0.309
T	0.032	0.738	0.400	25	Constant	12.456	2.221	-0.859	0.400
Accumulating fellin	ng I				X _{3T}	-1.667	1.940	5.608	<0.001
N _{Number of trees in}	0.768	125.749	<0.001	40	Constant	0.958	0.022	43.400	<0.001
grapple C	n ure				1/x _{2C}	11.044	0.985	11.214	<0.001
	0.167	7.632	0.009	40	Constant	12.599	1.055	11.941	<0.001
rocanalany Icili	.9 0				X _{3C}	-2.455	0.889	-2.763	0.009
T _{Processing T}	0.514	23.298	<0.001	25	Constant	4.628	1.240	3.733	0.001
coosing r					X ₂₇	0.116	0.024	4.827	<0.001
	age volume of ha cal characteris Depende variable $T_{Moving T}$ $T_{Moving C}$ $N_{Number of trees isgrapple T}$ $T_{Accumulating fellit}$ $N_{Number of trees isgrapple C}$	Tage volume of harvested trees in the seal characteristics of regress Dependent variable r^2 $T_{Moving T}$ 0.141 $T_{Moving C}$ 0.544 $N_{Number of trees in the grapple T}$ 0.049 $T_{Accumulating felling T}$ 0.032 $N_{Number of trees in the grapple C}$ 0.768 $T_{Accumulating felling C}$ 0.167	rage volume of harvested trees in the downy birdcal characteristics of regression modelsDependent r^2 <i>F</i> -te <i>F</i> -value $\overline{T}_{Moving T}$ 0.1413.626 $\overline{T}_{Moving C}$ 0.54444.060 $N_{Number of trees in thegrapple T}$ 0.0491.088 $\overline{T}_{Accumulating felling T}$ 0.0320.738 $N_{Number of trees in thegrapple C}$ 0.768125.749 $\overline{T}_{Accumulating felling C}$ 0.1677.632	rage volume of harvested trees in the downy birch-dominatedcal characteristics of regression modelsDependent r^2 <i>F</i> -test <i>F</i> -value <i>p</i> $T_{Moving T}$ 0.1413.6260.070 $T_{Moving C}$ 0.54444.060<0.001 $N_{Number of trees in thegrapple T$ 0.0491.0880.309 $T_{Accumulating felling T}$ 0.0320.7380.400 $N_{Number of trees in thegrapple C$ 0.768125.749<0.001 $T_{Accumulating felling C}$ 0.1677.6320.009	rage volume of harvested trees in the downy birch-dominated stands, cal characteristics of regression modelsDependent variable r^2 F-test F-valueN p $T_{Moving T}$ 0.1413.6260.07025 $T_{Moving C}$ 0.54444.060<0.001	rage volume of harvested trees in the downy birch-dominated stands, dm*cal characteristics of regression modelsDependent variable r^2 F-test F-value p NTerm $T_{Moving T}$ 0.1413.6260.07025Constant $ln(x_{17})$ $T_{Moving C}$ 0.54444.060<0.00140Constant $1/x_{1c}$ $N_{Number of trees in thegrapple T0.0491.0880.30925Constant1/x_{2T}T_{Accumulating felling T}0.0320.7380.40025Constantx_{3T}N_{Number of trees in thegrapple C0.768125.749<0.00140Constant1/x_{2c}T_{Accumulating felling T}0.1677.6320.00940Constantx_{3C}T_{Processing T}0.51423.298<0.00125Constant$	age volume of harvested trees in the downy birch-dominated stands, dm' dominated stands, dm' dominated stands, dm' dominated stands, dm' cal characteristics of regression models Dependent variable r^2 F-test N Term Constant/Estimate T _{Moving T} 0.141 3.626 0.070 25 Constant 6.873 ($h(x_{17})$) -0.605 T _{Moving C} 0.544 44.060 <0.001 40 Constant 6.873 ($h(x_{17})$) -0.605 T _{Moving C} 0.544 44.060 <0.001 40 Constant 6.873 ($h(x_{17})$) -0.605 T _{Moving C} 0.544 44.060 <0.001 40 Constant 1.063 1.062 T _{Moving C} 0.032 0.738 0.400 25 Constant 12.456 x_{3T} -1.667 N _{Number of trees in the grapple C <th< sub=""></th<>}	age volume of harvested trees in the downy birch-dominated stands, dm ⁴ dominated stands cal characteristics of regression models Dependent variable r^2 F -test p N Term testimate Constant/Coefficient Estimate Std. error $T_{Moving T}$ 0.141 3.626 0.070 25 Constant 0.873 2.282 $In(x_{17})$ -0.605 0.317 $T_{Moving C}$ 0.544 44.060 <0.001 40 Constant 0.023 0.198 $1/x_{1C}$ 2375.117 357.826 $1/x_{17}$ 3.960 3.797 $T_{Accumulating felling T}$ 0.032 0.738 0.400 25 Constant 1.064 0.080 $N_{Number of trees in the grapple C$ 0.768 125.749 <0.001 40 Constant 1.2456 2.221 $N_{Aumber of trees in the grapple C$ 0.768 125.749 <0.001 40 Constant 0.958 0.022 $T_{Accumulating felling C}$ 0.167 7.632 0.009 40 Constant 12.599 1.055 $T_{Processing T}$ 0.514 23.298 <0.001 25	age volume of harvested trees in the downy birch-dominated stands, dm ⁴ dominated stands dominated stands dominated stands, dm ⁴ dominated stands Dependent variable r^2 F-test p N Term Constant/Coefficient t-value $T_{Moving T}$ 0.141 3.626 0.070 25 Constant $10(x_{1T})$ -0.605 0.317 -1.904 $T_{Moving C}$ 0.544 44.060 <0.001 40 Constant -0.023 0.198 -0.119 $N_{Number of trees in the grapple T 0.049 1.088 0.309 25 Constant 1.064 0.080 13.236 T_{Accumulating felling T} 0.032 0.738 0.400 25 Constant 1.2456 2.221 -0.859 T_{Accumulating felling T} 0.768 125.749 <0.001 40 Constant 1.2456 2.221 -0.859 T_{Accumulating felling C} 0.167 7.632 0.009 40 Constant 12.599 1.055 11.941 Transition of trees in the grapple C Transition of trees in th$

40

Constant

X_{2C}

1.799

0.090

Та

Processing

in clear cuttings

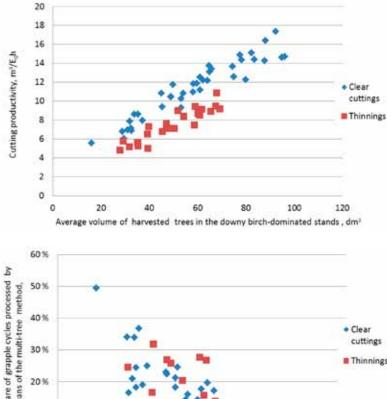
60 %	6					
g 50%						
2 40%						
30%		•••				Clear cuttin
1000000 40 % 40 % 30 % 20 %	3					Thinn 1
e 10%			÷.,	**	1000	

0.738

107.174 < 0.001

Figure 5. Cutting productivity recorded for the time study plots by average volume of harvested tree in thinnings and clear cuttings of downy birch-dominated stands

Figure 6. The percentage of multi-tree cutting recorded for the time study plots by average volume of harvested tree in the integrated harvesting of pulpwood and energy wood in

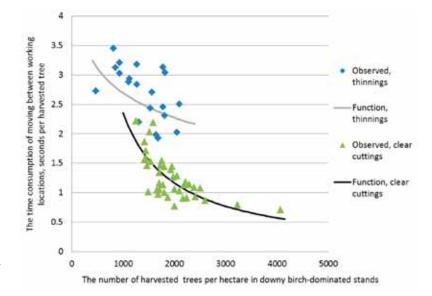


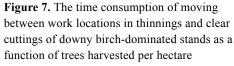
PRODUCTIVITY OF MULTI-TREE CUTTING IN THINNINGS /.../

BALTIC FORESTRY

PRODUCTIVITY OF MULTI-TREE CUTTING IN THINNINGS /.../

J. LAITILA ET AL.





more trees from a single work location. For thinnings, the time consumption of moving was formulated as:

$$T_{moving T} = 6.873 - 0.605 ln(x_{T}),$$

where

 $T_{moving T}$ = time for moving between work locations in thinnings, expressed in seconds per tree;

 $x_{_{IT}}$ = the number of trees harvested in thinnings, trees per hectare;

 $r^2 = 0.141.$

For clear cuttings, the time consumption of moving was formulated as:

$$T_{moving C} = -0.023 + 2375.177 \times 1/x_{1C}$$

where

 $T_{moving C}$ = time for moving between work locations in clear cuttings, expressed in seconds per tree;

 x_{IC} = the number of trees harvested in clear cuttings, trees per hectare;

 $r^2 = 0.544.$

The most important productivity factors in multi-tree cutting were the average tree volumes and the number of trees in the harvester head per grapple cycle. The latter value ($N_{Number of trees in the grapple}$) was predicted on the basis of the average volume of the harvested trees (Figure 8). The time consumed in accumulating fellings per harvested tree ($T_{Accumulating felling}$) was dependent on the number of trees in the harvester head in a grapple cycle (Figure 9):

For thinnings, the time consumption of multi-tree cutting was formulated as:

$$N_{\text{Number of trees in the grapple }T} = 1.064 + 3.96 \times 1/x_{2T}$$

where

 $N_{Number of trees in the grapple T}$ = the average number of trees in the harvester head per grapple cycle in thinnings;

 x_{2T} = the average volume of the harvested trees in thinnings, dm³;

 $r^2 = 0.049$

$$T_{Accumulating felling T} = 12.456 - 1.667 x_{3T}$$

where

 $T_{Accumulating felling T}$ = the time for positioning to cut, accumulating felling, and transferring the bunch of trees to the processing point in thinnings, expressed in seconds per tree;

 x_{3T} = the average number of trees in the harvester head per grapple cycle in thinnings;

 $r^2 = 0.032.$

For clear cuttings, the time consumption of multitree cutting was formulated as:

$$N_{\text{Number of trees in the grapple }C} = 0.958 + 11.044*1/x_{2C}$$

where

 $N_{Number of trees in the grapple C}$ = the average number of trees in the harvester head per grapple cycle in clear cuttings;

 x_{2C} = the average volume of the harvested trees in clear cuttings, dm³;

 $r^2 = 0.768.$

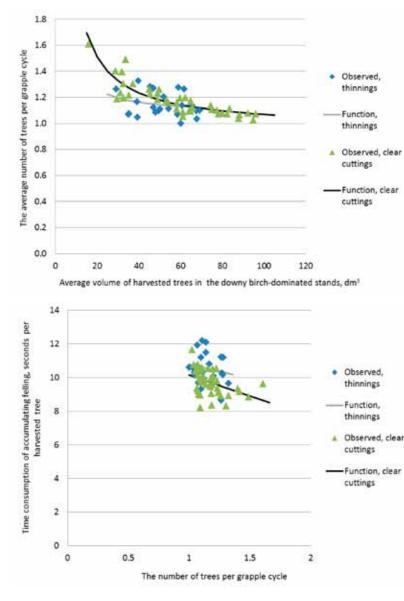
$$T_{Accumulating felling C} = 12.599 - 2.455 x_{3C}$$

2016, Vol. 22, No. 1 (42)

ISSN 2029-9230

ISSN 2029-9230

PRODUCTIVITY OF MULTI-TREE CUTTING IN THINNINGS /.../



where

 $T_{Accumulating felling C}$ = the time for positioning to cut, accumulating felling, and transferring the bunch of trees to the processing point in clear cuttings, expressed in seconds per tree;

 x_{3C} = the average number of trees in the harvester head per grapple cycle in clear cuttings; $r^2 = 0.167$.

Processing time per harvested tree $(T_{Processing})$ was modelled from the average volume of harvested trees (Figure 10):

For thinnings, the time consumption of processing was formulated as:

$$T_{Processing T} = 4.628 + 0.116 x_{2T},$$

2016, Vol. 22, No. 1 (42)

Figure 8. The number of trees harvested per grapple cycle in thinnings and clear cuttings of downy birch-dominated stands as a function of average tree volume, dm³

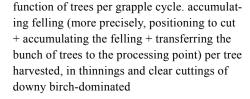


Figure 9. The time consumption of stands as a

where

 $T_{Processing T}$ = time consumption of multi-tree processing in thinnings, expressed in seconds per tree;

 x_{2T} =the average volume of the harvested trees in thinnings, dm³;

 $r^2 = 0.514.$

For clear cuttings, the time consumption of processing formulated as:

$$T_{Processing C} = 1.799 + 0.09x_{2C}$$

where

 $T_{Processing C}$ = time consumption of multi-tree processing in clear cuttings, expressed in seconds per tree;

 x_{2C} = the average volume of the harvested trees in clear cuttings, dm³;

 $r^2 = 0.738.$

BALTIC FORESTRY

J. LAITILA ET AL.

PRODUCTIVITY OF MULTI-TREE CUTTING IN THINNINGS /.../

The productivity of the multi-tree cutting and validity of results

The total time consumption (E_0h) of multi-tree cutting per harvested tree (T_{Total}) was obtained by adding up the time consumption values for the three main work elements as follows:

$$T_{Total} = T_{Moving} + T_{Accumulating felling} + T_{Processi$$

The number of harvested trees per effective hour (trees/E₀h) was calculated by dividing 3600 seconds by the total time consumption of a harvested tree (T_{Total}). Effective hour productivity expressed as a number of trees harvested (trees/E₀h) was converted to solid cubic metres (m³/E₀h) by multiplying the number of harvested trees (x_2).

Figure 11 describes the effective working time productivity (m^3/E_0h) of the multi-tree cutting when the harvesting intensity was 3,000, 2,000 or 1,000 trees per hectare in clear cuttings and 1,500 or 1000 in thinnings. The average volume of harvested trees was within the range of 15–100 dm³ in clear cuttings and in 15–70 dm³ thinnings. Calculations using the time consumption model (T_{Total}) showed that the harvesting intensity has a rather nominal effect on the cutting productivity compared to the average volume of harvested downy birch (Figure 11). According to the results, the cutting productivity per effective hour increased almost linearly with the growth in the average volume of harvested downy birch (Figure 11). In clear cuttings, productivity was about 30–50% higher than cutting productivity in thinnings (Figure 11).

Figure 12 compares the cutting productivity recorded and modelled for the time study plots as a function of average volumes of harvested trees in thinnings and clear cuttings of downy birch-dominated stands. The results showed that time consumption models fit well to the time study data recorded and models do not systematically give over- or underestimates for the cutting productivity of downy birch-dominated stands either in thinnings or clear cuttings (Figure 12).

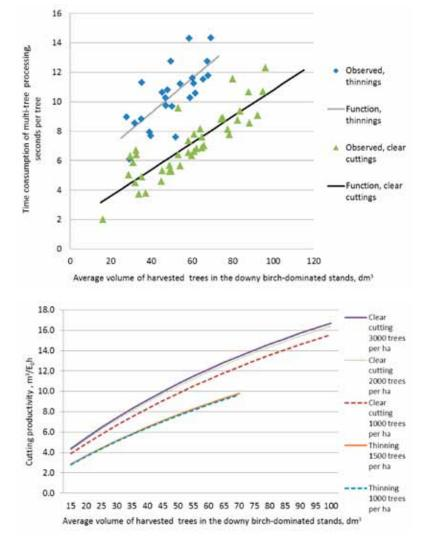


Figure 10. The time consumption of multi-tree processing in thinnings and clear cuttings of downy birch-dominated stands as a function of average tree volume

Figure 11. Cutting productivity (m^3/E_0h) in the integrated harvesting of pulpwood and energy wood as a function of average tree volume and number of trees harvested per hectare in thinnings and clear cuttings of downy birch-dominated stands

2016, Vol. 22, No. 1 (42)

J. LAITILA ET AL.

PRODUCTIVITY OF MULTI-TREE CUTTING IN THINNINGS /.../

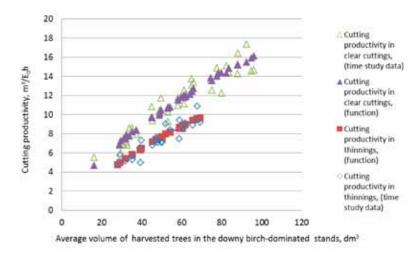


Figure 12. Cutting productivity recorded and modelled for the time study plots as a function of average volumes of harvested trees in thinnings and clear cuttings of downy birchdominated stands

The average spacing and width of strip roads

The average strip road spacing observed on the first time study thinning stand was 23.8 m (SD 2.1 m) and on the second stand it was 20.2 m (SD 2.4 m). The deviances of strip road spacing between two drained peatland stands were caused by the different spacing of the ditches on the stands. The average distance between the strip roads were significantly (p = 0.004) different from the recommended minimum spacing of 20 m for thinnings (Anon. 2003). The average width of the strip roads was 422 cm (SD 25 cm) on thinnings, somewhat more than the recommended maximum width of 400 cm (Anon. 2003). The harvesting quality (Table 2) achieved the recommended silvicultural standards in thinnings (Niemistö 1991, Anon. 1994). The average strip road spacing observed on the clear cutting stands was 16.6 m (SD 1.0 m).

Discussion and Conclusions

As expected, clear cutting enhanced harvesting productivity when compared with thinning, but multi-tree cutting only had a minor effect on productivity in the case of both harvesting methods due to the low percentage of multi-tree cutting. Multi-tree cutting accounted for 16 % of all the time study data in clear cuttings and 14% in thinnings. Compared to studies in Scots pine stands (e.g. Lehtimäki and Nurmi 2011, Kärhä 2011, Laitila and Väätäinen 2013b, Petty and Kärhä 2014), the proportion of multi-tree cutting and cutting productivity was significantly lower. For example, in the thinning study by Laitila and Väätäinen (2013b), grapple cycles processed by means of the multi-tree method accounted for 57 % of all time study data and cutting productivity were 5-6 $m^{3}/E_{0}h$ higher than the productivity level of this study. Since downy birch stems are often bent and crooked, they are ill-suited to multi-tree cutting using feeding and delimbing harvester heads. This led to the fairly frequent use of the single-tree method when processing downy

birch. In multi-tree cutting, non-simultaneous feed-in of trees is a common problem, i.e. the delimbed trees do not pass through the grapple at the same pace (Heikkilä et al. 2006). This results in unwanted variation in the lengths and top diameters of harvested timber.

However, in this study, non-simultaneous feeding led to interruptions in only a few cases, due to the operator's skills in selecting trees suitable for multi-tree cutting. Like tree bends and curves, forked stems also prevent multi-tree cutting: it has been found that processing takes around 50% longer in the case of single-tree harvesting than in the usual felling, delimbing and piling of nonforked timber (Niemistö et al. 2012). In this study, the number of forked trees impeding cutting was limited to individual trees, since the harvested stands were mainly at the first thinning stage, i.e. they were rather small in size.

As regards clear cutting of downy birch-dominated stands, the results are consistent with those of Niemistö et al. (2012), when compared with the clear cutting of downy birch on a site where there is no need to retain or account for the understorey. In the harvesting study by Niemistö et al. (2012), downy birch serving as shelter trees for spruce were harvested using a medium-sized thinning harvester (John Deere 1070/745) and the single-tree method. The time study stands marked for cutting in the Niemistö et al. (2012) study were located in Kärsämäki, Pyhäjärvi and Kälviä, i.e. in fairly close geographic proximity to the stands situated in Vaala (50, 90 and 160 km Euclidean distance).

Lilleberg (1994) noted that as the share of downy birch increases, the possibilities of applying multi-tree cutting to final cuttings in Northern Finland decrease, whereas a higher number of trees per hectare and a higher share of conifers increase the same opportunities. In time studies conducted on Swedish final cutting sites dominated by conifer trees and small-dimensioned tree stands (120–220 dm³ under bark), multi-tree harvesting has been found to enhance work productivity in comparison to the

PRODUCTIVITY OF MULTI-TREE CUTTING IN THINNINGS /.../

single-tree method by 4–16%, in line with the decrease in the stem size of the trees (Brunberg 2012). Long-term follow-up studies have recorded an average productivity increase of 5% in the same harvesting conditions (Brunberg 2012). According to Sirén et al. (2013b) and Brunberg (2012), reasons for the low utilisation of multi-tree harvesting include the distribution of harvesting intensity over several tree species, the presence of a spruce understorey and, in some cases, the operators having little experience of this work method.

The fact that downy birch tops were forked and thick-branched favoured the harvesting of the downy birch energy fraction as non-delimbed whole trees over delimbed stems (cf. Laitila and Väätäinen 2012). From the forwarding point of view, tree sections should be as long as possible in order to maximise the load size of the forwarder (Björheden 1997). Payload is one of the most important productivity and cost factors in forwarding, and the lengthening of the forwarded timber is the easiest way to increase its size. The disadvantages are that the excessive lengthening of forwarded timber complicates the mobility and loading work. Furthermore, the forwarders tend to become tail-heavy (Laitila et al. 2007).

All study plots were cut by the same harvester and operator. This is both advantageous and disadvantageous. When machine and operator are the same, we can eliminate the effect that is caused by these factors, but on the other hand, the generalisation of harvesting productivity is restricted. Due to a limited number of time study plots, stands, operators and machines, the results do not represent the nationwide time consumption and productivity level of harvesting in young downy birch-dominated stands. However, the regression models presented provide novel productivity estimates of modern multi-tree harvesting system in typical harvesting conditions for cost calculations and different types of simulation and modelling purposes.

In the formulated regression models for time elements and grapple sizes, the predicted variables were the same as in corresponding formulas in earlier studies (Siren 1998, Ryynänen and Rönkkö 2001, Nurminen et al. 2006, Laitila and Väätäinen 2013b). Nevertheless, in some functions the predictors were not statistically significant (*p*-value > 0.05). This could be particularly noted in part of the models of the thinning method (see Table 3). Therefore, mostly as a result of the relatively limited amount of observations and lack of other possibly predicting variables in the formula, some of the presented regression functions do not fit well with the recorded observations.

Several studies have shown that the operator has the most important impact on harvesting productivity (e.g. Sirén 1998, Ryynänen and Rönkkö 2001, Kariniemi 2006, Väätäinen et al. 2005, Ovaskainen 2009, Purfurst 2010, Palander et al. 2012). Previous studies have also shown that productivity curves based on follow-up studies are significantly lower than productivity curves calculated on the basis of time studies (Mäki 1999, Ryynänen and Rönkkö 2001, Sirén and Aaltio 2003). The reasons for this include the fact that time studies based on brief work on sample plots do not fully correspond to real-world work throughout the year. Accordingly, a long-term follow-up study would give a more reliable picture of productivity in practice, as well as of the functional and technical utilisation rate of the base machine and harvester head in variable stand conditions at different times of the year (Sirén 1998, Ryynänen and Rönkkö 2001, Kariniemi 2006, Sirén and Aaltio 2003, Väätäinen et al. 2005, Spinelli and Visser 2008, Purfurst 2010, Eriksson and Lindroos 2014).

Peatlands are very problematic from the bearing capacity point of view. Therefore, logging operations on peatlands in Finland are mainly carried out during the coldest weeks in winter time. With regard to harvesting logistics, it would be interesting to examine whether clear cutting facilitates the transformation of some peatland stands marked for cutting in winter into stands marked for cutting in summer (Ala-Ilomäki 2006, Ala-Ilomäki et al. 2011, Sirén et al. 2013a). This is because, compared to thinning, clear cutting allows greater freedom in the location of forwarding routes on site, as well as in organising route schedules, thus decreasing the soil disturbances (cf. Uusitalo et al. 2015).

According to Heikkilä (2007), more efficient utilisation of peatland forests requires determined efforts to prolong the harvesting season, since seasonal variation in harvesting results in high harvesting and timber storage costs, and complicates the recruitment of a professional workforce. On the basis of the simulation study by Väätäinen et al. (2010), it was found that year-round harvesting of timber from peatlands resulted in higher employment among operators and higher utilisation rates for machinery. It also provided the opportunity to increase the annual harvesting volume without adding to the amount of harvesting equipment. A survey of experts conducted by Metsäteho suggests that the prerequisites for increasing the efficiency of timber harvesting in young forests include better harvesting conditions and the rationalisation of harvesting (Oikari et al. 2010). Greater harvesting efficiency has the aim of lowering unit costs. In practical terms, this means harvesting more timber within the same time unit, or at a lower cost per operating hour.

Harvesting conditions in thinnings and clear cuttings of young downy birch-dominated stands are not similar because the purpose of thinnings is to regulate the spacing of vital trees as well as to improve quality properties, such as uniformity, reduced branchiness, and better stem form of the remaining stand. Thinning from below also salvages suppressed, damaged and dying trees that would otherwise be lost through natural mortality. Thinning im-

PRODUCTIVITY OF MULTI-TREE CUTTING IN THINNINGS /.../

J. LAITILA ET AL.

proves the physical logging conditions of future cuttings, whereas in clear cuttings both the high and poor quality trees are removed simultaneously. For example, in our study the harvesting intensity was 1,253–4,072 harvested trees per hectare in clear cuttings and in thinnings the harvesting intensity was 475–2,101 harvested trees per hectare. In clear cuttings, the cutting removal and the volume of harvested trees is higher.

The study highlighted the need to improve the suitability of the current harvesting equipment fleet for the harvesting and multi-tree harvesting of birch and other bent and crooked trees. This is because harvesting conditions more favourable to clear cutting than thinning are the main factors underlying the observed leap in productivity: 1) The tree-specific moving time shortened when more trees could be harvested on the same spot than during thinning, 2) The removal of trees was systematic in clear cutting while it was selective in thinning, 3) In clear cutting, the remaining tree stand did not hamper the delimbing, cutting or piling of trees. Factors enhancing the efficiency of forwarding include better working conditions and higher removal per hectare than in the case of thinning.

References

- Ala-Ilomäki, J. 2006. The effect of weather conditions on the trafficability of unfrozen peatlands. *Metsanduslikud Uurimused* -*Forestry Studies* 45: 57–66.
- Ala-Ilomäki, J., Högnäs, T., Lamminen, S.and Sirén, M. 2011. Equipping a Conventional Wheeled Forwarder for Peatland Operations. *International Journal of Forest Engineering* (22)1:7–13.
- Anon. 1990. Tavoiteansioon perustuvat puutavaran metsäkuljetusmaksut Etelä-Suomessa [Tariffs for timber forwarding in South Finland]. Metsäalan Kuljetuksenantajat ja Koneyrittäjien liitto ry (In Finnish).
- Anon. 1994. Luonnonläheinen metsänhoito Metsänhoitosuositukset [Silvicultural recommendations for natural forestry]. 1994. Metsäkeskus Tapion julkaisu 6/1994, 72pp. (In Finnish).
- Anon. 2003. Korjuujälki harvennushakkuussa –opas [Recommendations for harvesting quality for thinnings]. Metsäteho Oy, 33 pp. (In Finnish).
- Anon. 2010. Maa- ja metsätalousministeriön asetus kuormainvaa'an käytöstä puutavaran mittauksessa ja erien erillään pidosta annetun maa- ja metsätalousministeriön asetuksen muuttamisesta [Statute of the Ministry of Agriculture and Forestry for the use of loader-mounted scales in the weighing of timber lots]. (Dnro 666/14/2010, Nro 8/10), 8 pp. (In Finnish).
- Anon. 2013. Finnish Statistical Yearbook of Forestry. Official Statistic of Finland; Agriculture, Forestry and Fishery. Finnish Forest Research Institute, 450 pp. (In Finnish).
- Bergström, D. and Di Fulvio, F. 2014. Evaluation of a novel prototype harvester head in early fuel-wood thinnings. *International Journal of Forest Engineering* 25(2):156-170.
- Björheden, R. and Fröding, A. 1986. Ny rutin för gallringsuppföljning. In publication: Tänk till gallringsfrågan [A new procedure for monitoring harvesting quality in thinnings]. Sveriges lantbruksuniversitet, Institutionen för skogsteknik, Uppsatser och Resultat 52: 71–76 (In Swedish).

- **Björheden, R.** 1997. Studies of large scale forest supply systems. Dissertation. Acta Universitatis Agriculturae Sueciae/Silvestria 31, 23 pp.
- **Brunberg, T.** 2012. Flerträdshantering i slutavverkning ökär prestationen [Multitree handling in final felling improves productivity]. Resultat från Skogforsk. Nr. 13/2012, 4 pp. (In Swedish with English summary).
- **Danilovic, M., Tomasevic, I. and Gacic, D.** 2011. Efficiency of John Deere 1470D ECOIII Harvester in Poplar Plantations. *Croatian Journal of Forest Engineering* 32(1):533–548.
- Di Fulvio, F., Kroon, A., Bergström, D. and Nordfjell, T. 2011. Comparison of energywood and pulpwood thinning systems in young birch stands. *Scandinavian Journal of Forest Research* (26)4:339–349.
- Di Fulvio, F., Bergström, D., Kons, K. and Nordfjell, T. 2012. Productivity and Profitability of Forest Machines in the Harvesting of Normal and Overgrown Willow Plantations. *Croatian Journal of Forest Engineering* 33(1):25–37.
- **Di Fulvio, F. and Bergström, D.** 2013. Analyses of a single-machine system for harvesting pulpwood and/or energy-wood in early thinnings. *International Journal of Forest Engineering* (24)1:2–15.
- Eriksson, M. and Lindroos, O. 2014. Productivity of harvesters and forwarders in CTL-operations in northern Sweden based on large follow-up dataset. *International Journal of Forest En*gineering (25)3:179-200.
- Ehlert, D. and Pecenka, R. 2013. Harvesters for short rotation coppice: current status and new solutions. *International Journal* of Forest Engineering 24(3):170–183.
- Ferm, A. 1990. Coppicing, aboveground woody biomass production and nutritional aspects of birch with specific reference to *Betula pubescens*. Doctoral Thesis. Finnish Forest Research Institute Research Papers 348, 35 pp.
- Fernandez-Lacruz R., Di Fulvio F. and Bergström, D. 2013. Productivity and profitability of harvesting power line corridors for bioenergy. *Silva Fennica* 47 (1) article id 904: 23 pp.
- Harstela, P. 1991. Work studies in forestry. University of Joensuu. *Silva Carelica* 18: 41pp.
- Hartsough, B.R. and Cooper, D.J. 1999. Cut-to-length harvesting of short rotation Eucalyptus. *Forest Products Journal* 49 (10): 69–75.
- Heikkilä, J., Laitila, J., Tanttu, V., Lindblad, J., Sirén, M. and Asikainen, A. 2006. Harvesting alternatives and cost factors of delimbed energy wood. *Metsanduslikud Uurimused - Forestry Studies* 45: 49-56.
- Heikkilä, J. 2007. Turvemaiden puun kasvatus ja korjuu nykytila ja kehittämistarpeet. [Silviculture and timber harvesting on peatland forests – current practices and development needs] Metlan työraportteja. Working Papers of the Finnish Forest Research Institute 43, 29 pp. (in Finnish).
- Jylhä, P. and Laitila, J. 2007. Energy wood and pulpwood harvesting from young stands using a prototype whole-tree bundler. *Silva Fennica* 41(4): 763–779.
- Kariniemi, A. 2006. Kuljettajakeskeinen hakkuukonetyön malli työn suorituksen kognitiivinen tarkastelu [Operator-specific model for mechanical harvesting – cognitive approach to work performance]. Helsingin yliopiston metsävarojen käytön laitoksen julkaisuja 38, 127 pp. (in Finnish with English summary).
- Kärhä, K., Rönkkö, E. and Gumse, S-I. 2004. Productivity and cutting costs of thinning harvesters. *International Journal of Forest Engineering* 15(2): 43–56.
- Kärhä, K. 2006a. Effect of undergrowth on the harvesting of first thinning wood. *Forestry Studies* 45:101–117.
- Kärhä, K. 2011. Integrated harvesting of energy wood and pulpwood in first thinnings using the two-pile cutting method. *Biomass and Bioenergy* 35 (8):3397–3403.

PRODUCTIVITY OF MULTI-TREE CUTTING IN THINNINGS /.../

- Laitila, J., Asikainen, A. and Nuutinen, Y. 2007. Forwarding of whole trees after manual and mechanized felling bunching in pre-commercial thinnings. International Journal of Forest Engineering 18(2): 29-39.
- Laitila, J. 2012. Methodology for choice of harvesting system for energy wood from early thinning. Dissertationes Forestales 143, 68 pp.
- Laitila, J. and Väätäinen, K. 2012. Truck transportation and chipping productivity of whole trees and delimbed energy wood in Finland. Croatian Journal of Forest Engineering 33(2): 199 - 210
- Laitila, J. and Väätäinen, K. 2013a. Hakkuutyön tuottavuus metsävarustellulla turvetuotantotraktorilla karsitun aines- ja energiapuun korjuussa [The cutting productivity in integrated harvesting of pulpwood and delimbed energy wood with a forestry-equipped peat harvesting tractor]. Suo - Mires and Peat 64(2-3): 97-112 (In Finnish with English summary).
- Laitila, J. and Väätäinen, K. 2013b. The cutting productivity of the excavator-based harvester in integrated harvesting of pulpwood and energy wood. Baltic Forestry (19)2: 289-300
- Lehtimäki, J. and Nurmi, J. 2011. Energy wood harvesting productivity of three harvesting methods in first thinning of Scots pine (Pinus sylvestris L.). Biomass and Bioenergy 35(8): 3383-3388.
- Lindblad, J., Äijälä, O. and Koistinen, A. 2010. Energiapuun mittaus (27.9.2010) [Measurement of energy wood], 31 pp. (In Finnish).
- Lilleberg, R. 1994. Joukkokäsittelyharvesteri Pohjois-Suomen päätehakkuissa [A multi-tree harvester in final cuttings in Northern Finland]. Metsäteho katsaus 2/1994: 6 pp. (in Finnish with English summary).
- Eriksson, M. and Lindroos, O. 2014. Productivity of harvesters and forwarders in CTL operations in northern Sweden based on large follow up datasets. International Journal of Forest Engineering (25)3:179-200.
- Magagnotti, N., Kanzian, C., Schulmeyer, F. and Spinelli, R. 2013. A new guide for work studies in forestry. International Journal of Forest Engineering (24)3: 249-253.
- Mäki, J-P. 1999. Runko-ohjattavat erikoistraktorit harvennushakkuussa[Frame-steered tractor-based harvesters in thinnings]. Tvötehoseuran monisteita 4/1999 (74): 78 pp. (In Finnish).
- Niemistö, P. 1991. Hieskoivikoiden kasvatustiheys ja harvennusmallit Pohjois-Suomen turvemailla [Growing density and thinning models for Betula pubescens stands on peatlands in northern Finland]. Folia Forestalia 782: 36 pp. (In Finnish with English summary).
- Niemistö, P. and Korhonen, K.T. 2008. Koivuvarat ja kasvu [Wood resources and increment of birch in Finland]. In publication: Niemistö, P., Viherä-Aarnio, A., Velling, P., Heräjärvi, H. and Verkasalo, E. (editors.). Koivun kasvatus ja käyttö: 175-181 (In Finnish).
- Niemistö, P., Korpunen, H., Laurén, A., Salomäki, M. and Uusitalo, J. 2012. Impact and productivity of harvesting while retaining young understorey spruces in final cutting of downy birch. Silva Fennica 46(1): 81-97.
- Niemistö, P. 2013. Effect of growing density on biomass and stem volume growth of downy birch stands on peatland in Western and Northern Finland. Silva Fennica 47 (4) article id 1002: 24 pp.
- Nurminen, T., Korpunen, H. and Uusitalo, J. 2006. Time consumption and analysis of the mechanized cut-to-length system. Silva Fennica 40(2): 335-363.
- Nuutinen, Y., Väätäinen, K., Heinonen, J., Asikainen, A. and Röser, D. 2008. The accuracy of manually recorded time study data for harvester operation shown via simulator screen. Silva Fennica 42(1): 63-72.
- Nuutinen, Y., Kärhä, K., Laitila, J., Jylhä, P. and Keskinen, S. 2011. Productivity of whole-tree bundler in energy wood

and pulpwood harvesting from early thinnings. Scandinavian Journal of Forest Research 26: 329-338.

- Oikari, M., Kärhä, K., Palander, T., Pajuoja, H. and Ovaskainen, H. 2010. Analyzing the views of wood harvesting professionals related to the approaches for increasing the cost-efficiency of wood harvesting from young stands. Silva Fennica 44 (3): 481-495.
- Ovaskainen, H. 2009. Timber harvester operators' working technique in first thinning and the importance of cognitive abilities on work productivity. Dissertationes Forestales 79, 62 pp.
- Palander, T., Ovaskainen, H. and Tikkanen, L. 2012. An adaptive work study method for identifying the human factors that influence the performance of human-machine system. Forest Science 58(4):377-389
- Petty, A. and Kärhä, K. 2014. Productivity and cost evaluations of energy-wood and pulpwood harvesting systems in first thinnings. International Journal of Forest Engineering. DOI:10.1 080/14942119.2014.893129: 14 pp.
- Purfurst, F.T. 2010. Learning curves of harvester operators. Croatian Journal of Forest Engineering 31(2):89-97.
- Picchio, R., Sirna, A., Sperandio, G. Spina, R. and Verani, S. 2012. Mechanized Harvesting of Eucalypt Coppice for Biomass Production Using High Mechanization Level. Croatian Journal of Forest Engineering 33(1):15-24.
- Puttock, D., Spinelli, R.and Hartsough, B.R. 2005. Operational Trials of Cut-To-Length Harvesting of Poplar in a Mixed Wood Stand. International Journal of Forest Engineering 16 (1):39-49.
- Ryynänen, S. and Rönkkö, E. 2001. Harvennusharvestereiden tuottavuus ja kustannukset [Productivity and expenses associated with thinning harvesters]. Työtehoseuran julkaisuja 381: 67 pp. (in Finnish with English summary).
- Sirén, M. 1998. Hakkuukonetyö, sen korjuujälki ja puustovaurioiden ennustaminen [One-grip harvester operation, its silvicultural result and possibilities to predict tree damage]. Doctoral Thesis. Finnish Forest Research Institute. Research Papers 694, 179 pp. (in Finnish with English summary).
- Sirén, M. and Tanttu, V. 2001. Pienet hakkuukoneet ja korjuri rämemänniköiden talvikorjuussa [Small one-grip harvesters and a harvester-forwarder in first thinning of pine bog]. Metsätieteiden aikakauskirja 4/2001: 599-614 (in Finnish).
- Sirén, M. and Aaltio, H. 2003. Productivity and costs of thinning harvesters and harvester-forwarders. International Journal of Forest Engineering 14(1): 39-48.
- Sirén, M., Ala-Ilomäki, J., Mäkinen, H., Lamminen, S. and Mikkola, T. 2013a. Harvesting damage caused by thinning of Norway spruce in unfrozen soil. International Journal of Forest Engineering (24)1:60-75.
- Sirén, M., Hytönen, J., Ala-Ilomäki, J., Neuvonen, T., Takalo, T., Salo, E., Aaltio, H. and Lehtonen, M. 2013b. Integroitu aines- ja energiapuun korjuu turvemaalla sulan maan aikana - korjuujälki ja ravinnetalous [Integrated harvesting of pulpwood and energy wood in unfrozen peatland stand - harvesting quality and nutrient balance]. Metlan työraportteja / Working Papers of the Finnish Forest Research Institute 256, 24 pp. (in Finnish).
- Spinelli, R., Owende, P. and Ward, S. 2002. Productivity and cost of CTL harvesting of Eucalyptus globulus stands using excavator-based harvesters. Forest Products Journal 52(1):67-77.
- Spinelli, R. and Visser, R. 2008. Analyzing and estimating delays in harvester operations. International Journal of Forest Engineering 19(1):36-41.
- Spinelli, R., Magagnotti, N. and Nati, C. 2009. Options for the Mechanized Processing of Hardwood Trees in Mediterranean Forests. International Journal of Forest Engineering 20(1): 39-44.
- Spinelli, R. and Magagnotti, N. 2010. Comparison of two harvesting systems for the production of forest biomass from the

J. LAITILA ET AL.

PRODUCTIVITY OF MULTI-TREE CUTTING IN THINNINGS /.../

thinning of *Picea abies* plantations. *Scandinavian Journal of Forest Research* 25(1): 69–77.

- Spinelli, R. and Maganotti, N. 2013. The effect of harvest tree distribution on harvesting productivity in selection cuts. *Scandinavian Journal of Forest Research* (28)7:701–709.
- Suchomel, C., Becker, G. and Pyttel, P. 2011. Fully mechanized harvesting in aged oak coppice stands. *Forest Products Journal* 61(4):290–296.
- Suchomel, C., Spinelli, R. and Magagnotti, N. 2012. Productivity of Processing Hardwood from Coppice Forests. *Croatian Journal of Forest Engineering* 33(1):39–47.
- **Uusitalo, J., Salomäki, M. and Ala-Ilomäki, J.** 2015. The Effect of Wider Logging Trails on Rut Formation in the Harvesting of Peatland Forests. *Croatian Journal of Forest Engineering* 36(1):125-130.
- Väätäinen, K., Ovaskainen, H., Ranta, P. and Ala-Fossi, A. 2005. Hakkuukonekuljettajan hiljaisen tiedon merkitys hakkuutu-

lokseen työpistetasolla [The significance of a harvester operator's tacit knowledge for cutting with a single-grip harvester]. Finnish Forest Research Institute Research Papers 937, 100 pp. (In Finnish)

- Väätäinen, K., Lamminen, S., Sirén, M., Ala-Ilomäki, J. and Asikainen, A. 2010. Ympärivuotisen puunkorjuun kustannusvaikutukset ojitetuilla turvemailla – korjuuyrittäjätason simulointitutkimus [Operational efficiency of the year-round CTL-harvesting on sensitive sites in Finland - A simulation study]. Metlan työraportteja / Working Papers of the Finnish Forest Research Institute 184, 57 pp. (in Finnish).
- Wester, F. and Eliasson, L. 2003. Productivity in final felling and thinning for a combined harvester-forwarder (harwarder). *International Journal of Forest Engineering* 14(2): 45–51.

Received 10 April 2015 Accepted 25 January 2016